

2023 annual report to the Community

Aldinga Payinthi College and Aldinga Payinthi College Preschool

Partnership: Sea & Vines

Aldinga Payinthi College number: 1914

Aldinga Payinthi College Preschool number: 5814

Aldinga Payinthi College Disability number: 5928

School principal:

Alison Colbeck

Date of endorsement:

04/03/2024



Context Statement

Aldinga Payinthi College caters for students from Preschool -9 in 2023. At the time of this report, the enrolment in 2023 is 656. Aldinga Payinthi College is classified as Category 5 on the Department for Education Index of Educational Disadvantage. At the time of this report, the school population includes 10% Aboriginal students, 10% students with disabilities, 1% students with English as an additional language or dialect (EALD) funded background, 2% children/young people in care. Further information about the school is available on the school's website (including its context statement), as well as the My School website.

Information about Aldinga Payinthi College Preschool is available on the centres website, as well as the Australian Children's Education and Care Quality Authority (ACECQA) website.

Governing Council Report

My name is Michael Collins and I am proud to have been Chairperson of Aldinga Payinthi College for the past 2 and a half years.

Governing Council – Overview of Process

GC processes and how we work has been changed and refined over the two years of the school foundation. A focus of this is that GC Members have the opportunity to submit topics for discussion. An Executive group (consisting of Principal, Secretary, Treasurer, Chair & Deputy Chair meet prior to each GC Meeting to formulate the Agenda and consider topics submitted by GC Members for inclusion on the Agenda with the agenda and reports circulated prior to each meeting with the expectation that GC members have read the reports and come prepared to each GC Meeting.

In order to ensure the smooth and efficient running of the meetings GC Members have the opportunity at the start of each meeting to request items for discussion that they would like to ask questions on. If Items are not flagged for questions then it is assumed that the report is taken as read and voted on without debate. This ensures that meetings are run smoothly and effectively and can be concluded by the allotted time – however it doesn't mean that we don't have some really good and lively discussions where needed and with some excellent input from the staff and learner representatives on the Council to provide us with the expert advice and views.

Governing Council Topics discussed during the Course of 2023

Whilst I can't go through all of the items that the GC has considered over the course of the past year, some of these topic have included:

- The Nature Play Space why is it like it is? How can it be improved to provide an even better experience for learners. This has now grown to facilitate greater utilisation
- School camps why had these not been happening? What needed to happen in order for the school to facilitate these? An understanding of the start up nature of the college and the interest in having camps as they became viable was unpacked. To date 2 camps have been held from the college.
- Discussions in relation to community traffic congestion around the school and how the college can work with Onkaparinga Council to increase traffic flow and safe parking spaces for families.
- Construction and implementation of the college mobile phone Policy.
- Introduction of grouped Materials and Services charges to ensure learners in Year 9&10 got access to any elective and was not based on subject levies.
- The potential for parent sub-committees to be formed foundations laid for the first committee based on inclusion.

Key Events and Activities through 2023

During the Course of 2023 the college has hosted and facilitated a number of activities, events, and key milestones these have included:

- The second year of Active 8 which was re-structured to take into account feedback received from the college community after the first year, and now includes 'house teams' and a start and end of day whole college event.
- The college was an official Fringe Venue in 2023
- It played host to (my favourite politician) Foreign Minister Penny Wong facilitating the Voice to Parliament session at the college which attracted over 280 community members through its community usage agreement and priority.
- The first college camp with years 5/6 learners; and
- First mid-year intake of Preschool learners.

Conclusion & Thanks

• The college is continuing to grow with the intake of two additional year levels since foundation – and increase in educator numbers and leaders to facilitate this.

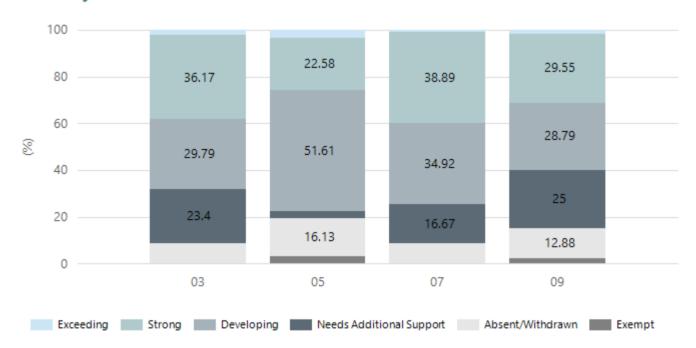
- The culture is being firmly rooted through the values that are instilled in the college community including 'tread lightly'. This progressive and inclusive culture is a tribute to the work, ethos and leadership of Ali as Principal, and the other leaders, educators and learners that make up the college community.
- I find it striking that whenever I mention Aldinga Payinthi College to anyone in and around Adelaide that most people know about this college, they know what fantastic facilities it has, and what a great learning environment it fosters.
- I would like to thank the 2023 GC for their work and commitment, giving up their time to read Agenda papers and attend meetings.
- I particularly want to thank the learner representatives and single out Sahara again who has I believe a 100% attendance record at the GC Meetings and regularly contributes to the discussion topics with well-articulated constructive contributions.
- I would also like to acknowledge those 2023 GC Member who are either continuing their term into 2024, 2023 GC members who have nominated to continue on the GC, and the new members who have nominated for the 2024 GC I look forward to working with you.

Performance Summary

NAPLAN Proficiency

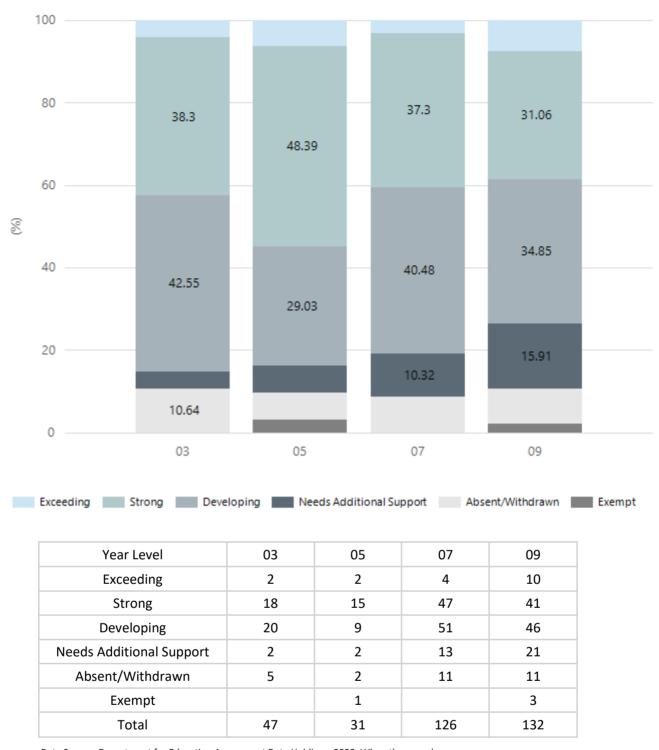
In 2023, the Australian Curriculum, Assessment and Reporting Authority (ACARA) - a Commonwealth Independent statutory authority - announced changes to NAPLAN performance reporting. This new way of reporting by ACARA that NAPLAN results from 2023 will not be comparable to previous years. The new approach replaces the previous numerical NAPLAN bands and the national minimum standard.

Numeracy

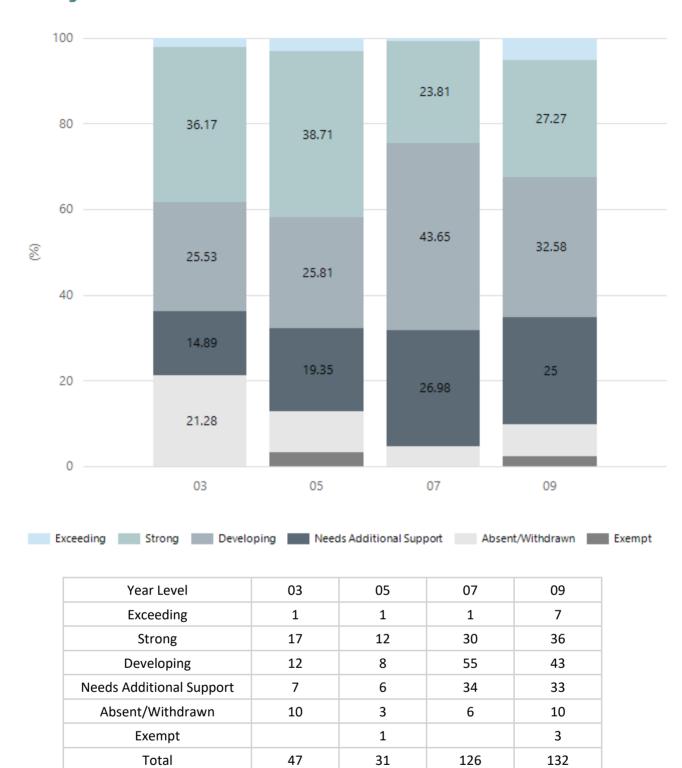


Year Level	03	05	07	09
Exceeding	1	1	1	2
Strong	17	7	49	39
Developing	14	16	44	38
Needs Additional Support	11	1	21	33
Absent/Withdrawn	4	5	11	17
Exempt		1		3
Total	47	31	126	132

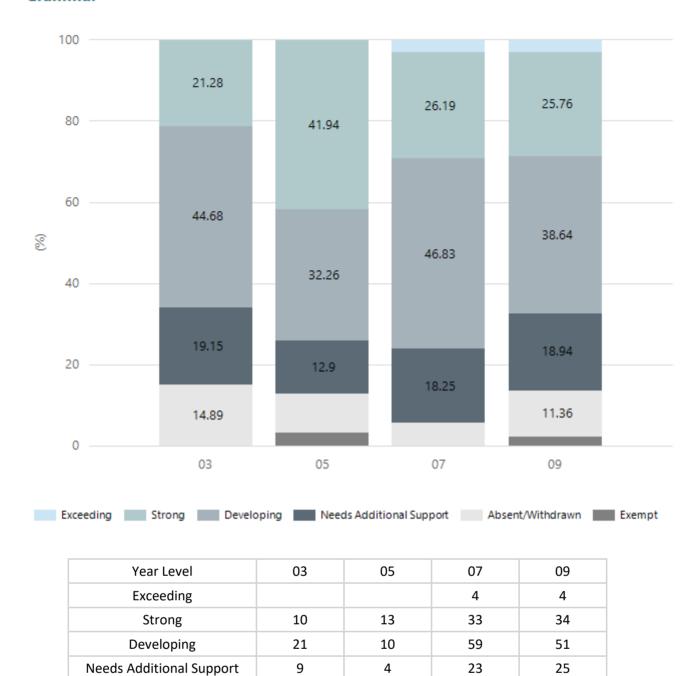
Reading



Writing



Grammar



Data Source: Department for Education Assessment Data Holdings, 2023. When there are less than six students in a cohort, no data is supplied.

7

47

3

1

31

7

126

15

3

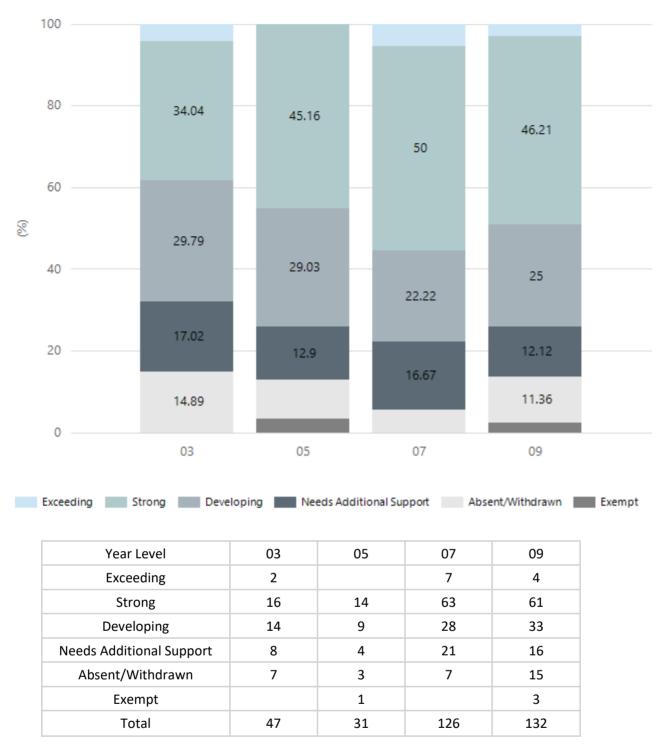
132

Absent/Withdrawn

Exempt

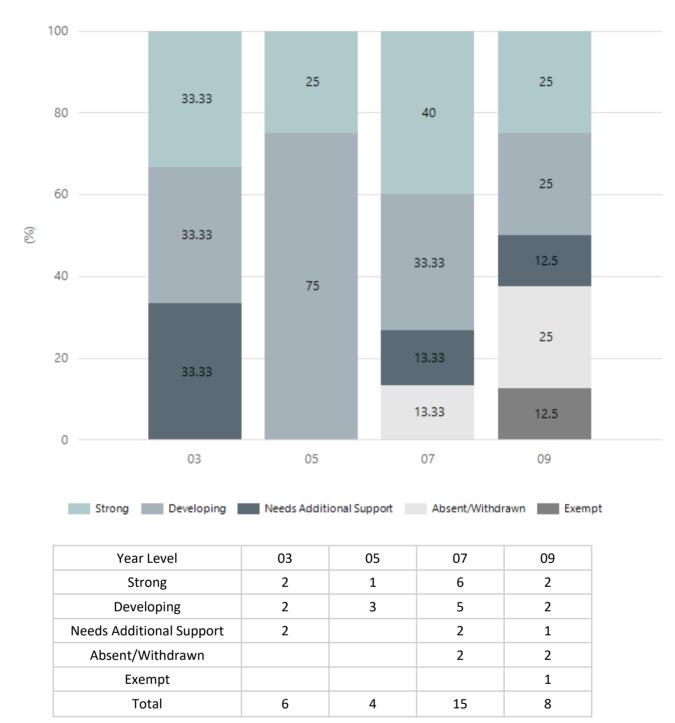
Total

Spelling

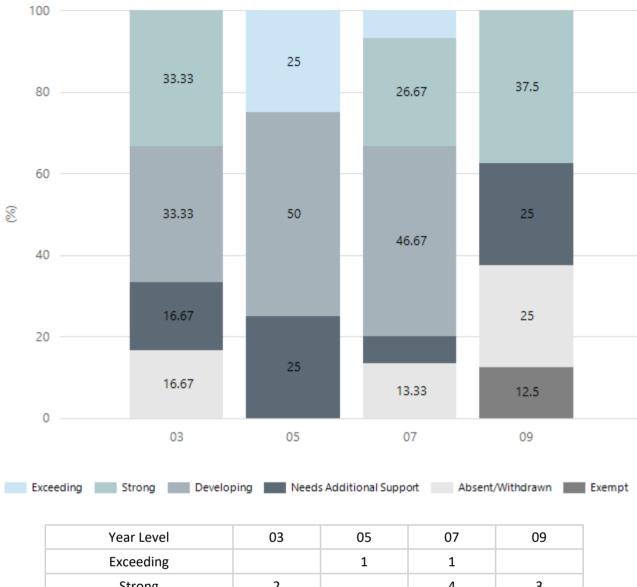


NAPLAN Proficiency - Aboriginal Learners

Numeracy

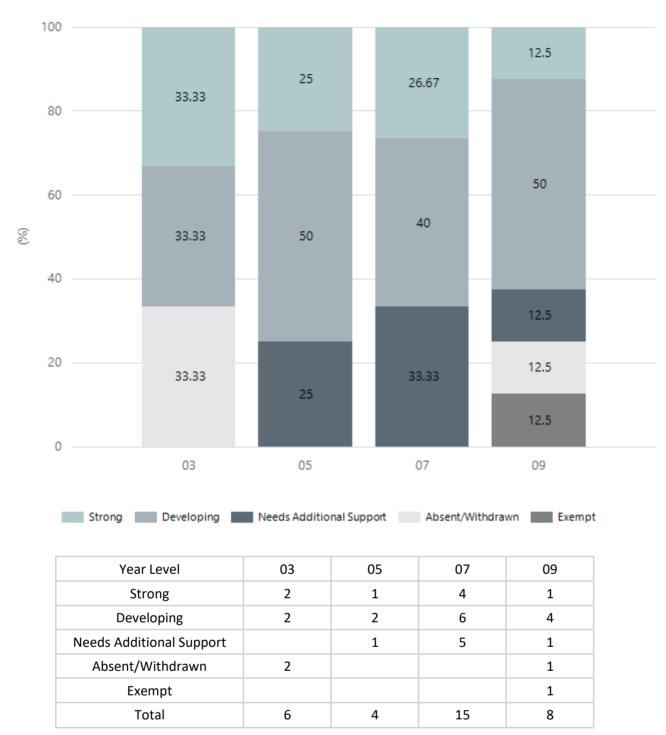


Reading

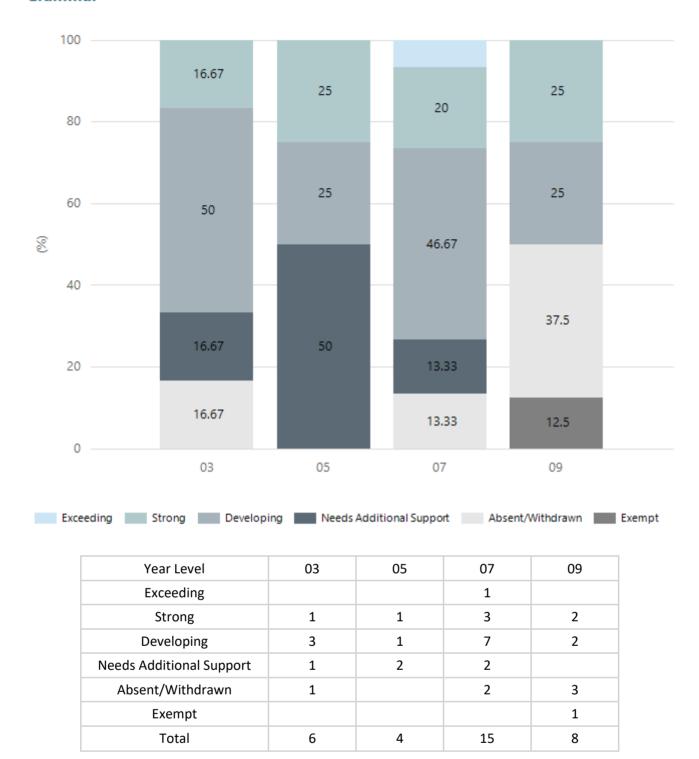


Year Level	03	05	07	09
Exceeding		1	1	
Strong	2		4	3
Developing	2	2	7	
Needs Additional Support	1	1	1	2
Absent/Withdrawn	1		2	2
Exempt				1
Total	6	4	15	8

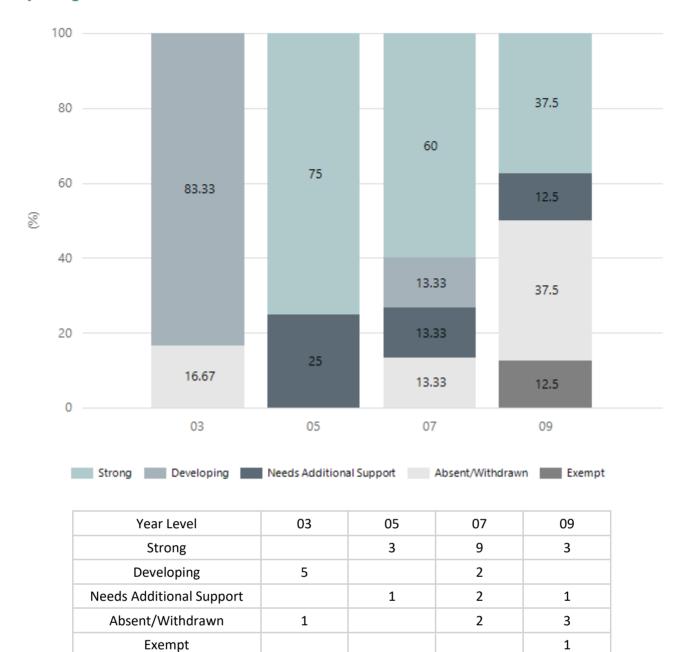
Writing



Grammar



Spelling



Data Source: Department for Education Assessment Data Holdings, 2023. When there are less than six students in a cohort, no data is supplied. Only data for Aboriginal learners is displayed.

6

4

15

8

Total

Year 12 Students undertaking Vocational or Trade Training (VET)

	2021	2022	2023
Percentage of Year 12 students undertaking Vocational Training or Trade Training	n/a	n/a	n/a
Percentage of Year 12 students attaining a Year 12 certificate or equivalent VET qualification	n/a	n/a	n/a

Data Source: School supplied data

Preschool Attendance

	Term 1	Term 2	Term 3	Term 4
2022 centre	95%	87.5%	69.5%	46.5%
2023 centre	97.3%	83.3%	85.4%	80.3%
2022 state	83.6%	77.6%	77.9%	77.8%
2023 state	85.4%	82.9%	83.4%	81.4%

Based on attendances recorded in the two-week reference period each term. Data for eligible enrolments as described in the department's Enrolment policy. Attendance rates may differ to previous reporting with the transfer from calculations based on deemed attendance to actual attendance using booked hours divided by attended hours. Data Source: Department for Education Attendance Data, Semester 1 Report 2023. A blank cell indicates there we no students enrolled.

Note: Term 2 2020 data may not be available for all preschools.

School Attendance

Year Level	2022	2023
Reception	79.2%	83.5%
Year 01	84.8%	82.8%
Year 02	76.7%	86.3%
Year 03	85.8%	78.5%
Year 04	74.7%	88.1%
Year 05	76.4%	77.5%
Year 06	81.2%	78.4%
Year 07	71.5%	84.3%
Year 08	72.3%	77.3%
Year 09		78.5%
Primary Other	75.6%	83.1%
Secondary Other	79.4%	87.5%
Total	75.8%	81.2%

Data Source: Department for Education Attendance Data, Semester 1 Report 2023. A blank cell indicates there we no students enrolled. 'Primary Other' includes students enrolled in specialised education options. 'Secondary Other' includes students who have already spent a year at Year 12 and elected to undertake further study at Year 12.

Attendance Comment

In South Australia, preschool attendance is not compulsory, but it is strongly encouraged. Preschool gives children the best opportunity to develop skills, which prepare them for school. These benefits include establishing positive routines and habits, friendships and connections as well as developing communication, problem-solving and creative skills. All children are entitled to access a preschool program over 4 terms the year before they start school.

In South Australia, all children and young people must be in school from 6 years to 16 years old. They must attend a government or non-government school full time. From age 16 to 17 however, young people must attend school or an approved learning program (such as an apprenticeship, traineeship, accredited course or university). Schools and parents must encourage and support students to come to school every day. Parents and caregivers must make sure their child is enrolled in a school, and attends school all day and everyday it is open, unless a child is sick or has an approved exemption. Teachers and leaders actively follow up when a student misses school, including recording all absences and non-attendance. All schools in South Australia have local attendance procedures governed under the Education and Children's Services Regulations 2020.

Preschool Family Opinion Survey

Quality of Teaching and Learning

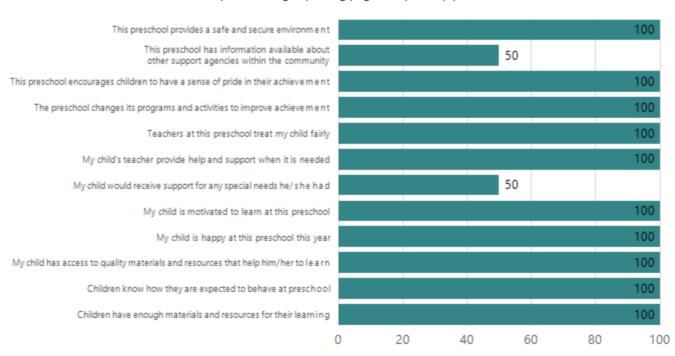
Proportion of agree/strongly agree responses (%)



Data Source: 2023 Department for Education Preschool Family Opinions Survey, Term 3 2023.

Support of Learning

Proportion of agree/strongly agree responses (%)



Data Source: 2023 Department for Education Preschool Family Opinions Survey, Term 3 2023.

Relationships and Communication

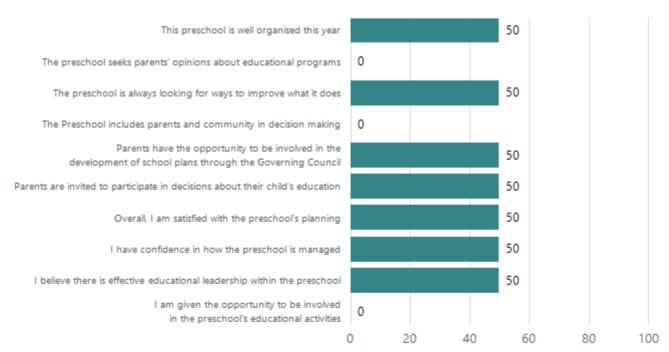
Proportion of agree/strongly agree responses (%)



Data Source: 2023 Department for Education Preschool Family Opinions Survey, Term 3 2023.

Leadership and Decision Making

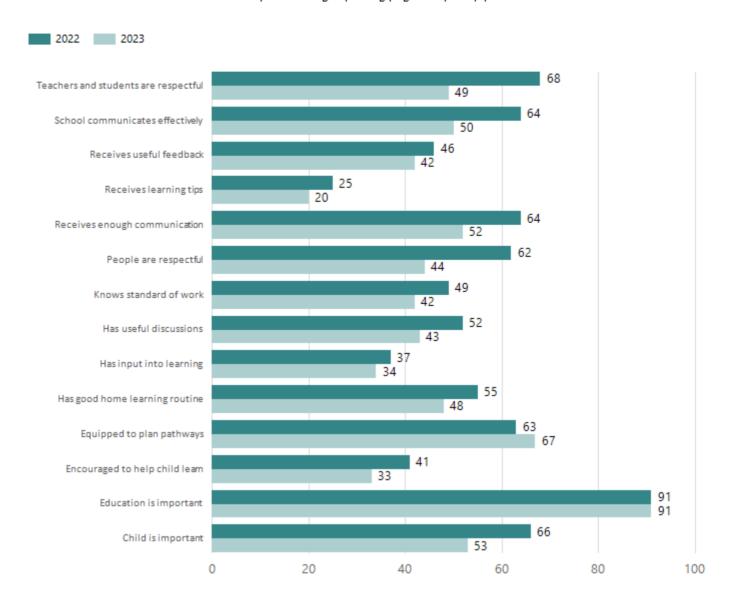
Proportion of agree/strongly agree responses (%)



Data Source: 2023 Department for Education Preschool Family Opinions Survey, Term 3 2023.

Parent Opinion Survey Results

Proportion of agree/strongly agree response(%)



Data Source: 2023 Department for Education Parent Opinions Survey, Term 3 2023.

Destination Schools

Feeder Schools (Site number - Name)	2022	2023
1914 - Aldinga Payinthi College	87.0%	28.2%
9999 - Unknown	13.0%	69.2%

Note: The data is collected in term 3. It does not reflect actual schools enrolled in by existing preschool children. A blank cell indicates there was no data for students enrolled.

Data Source: Department for Education Destination Data Report, 2023.

Intended Destination

Leave Reason	Number	%
NG - ATTENDING NON-GOV SCHOOL IN SA	12	19.0%
TG - TRANSFERRED TO SA GOVERNMENT SCHOOL	21	34.0%
U - UNKNOWN	27	44.0%

Data Source: Department for Education Destination Data Report, 2023. Data extract term 3 2023. Data shows recorded destinations for students that left the school in the previous year. Data is uploaded by schools in term 3 and may not reflect final or total figures at time of report creation.

Highest Qualifications held by the teaching workforce and workforce composition

All teachers at this school are qualified and registered with the SA Teachers Registration Board.

Qualification Level	Number of Qualifications
Bachelor's degrees or Diplomas	34
Postgraduate Qualifications	16

Data Source: Data extracted from Mandatory Workforce Information Collections as on the last pay date of June 2023. As self-reported by staff in the system.

Please note: Data includes staff who are Actively employed and on extended paid leave. Please note only the highest qualification of the Teaching staff is reported. Excludes any number of other certifications earned.

Workforce composition including indigenous staff

	Teaching Staff		Non-Teaching Staff	
	Indigenous	Non-Indigenous	Indigenous	Non-Indigenous
Full-Time Equivalents	0.0	49.0	1.0	41.3
Persons	0.0	50.0	4.0	50.0

Data Source: Data extracted from Mandatory Workforce Information Collection as on the last pay date of June 2023.

Please note: Data includes staff who are actively employed and on extended paid leave.

Financial Statement

Funding Source	Amount
Grants: State	\$10,054,029.33
Grants: Commonwealth	\$0.00
Parent Contributions	\$387,983.08
Fund Raising – community usage	\$28,725.03
Other	\$12,876.07

Data Source: School supplied data.

[&]quot;Indigenous category" is self-reported by staff in the system.