



2023 annual report to the Community

Whyalla Stuart Primary School R-6

Whyalla Stuart Primary School R-6 number: 625

Partnership: Whyalla



School principal:

Jennifer MacDonald



Date of endorsement:

11/02/2024



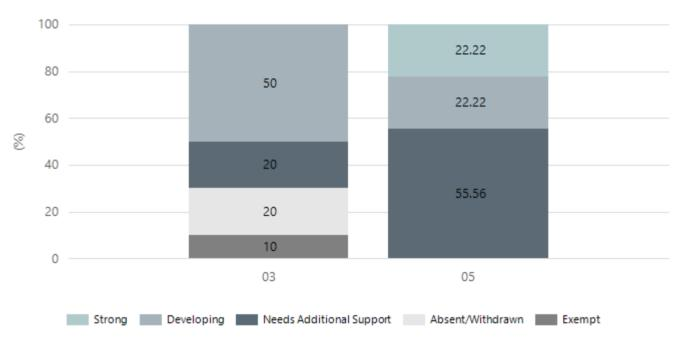
Context Statement

Whyalla Stuart Primary School R-6 caters for students from R-6. At the time of this report, the enrolment in 2023 is 80. Whyalla Stuart Primary School R-6 is classified as Category 1 on the Department for Education Index of Educational Disadvantage. At the time of this report, the school population includes 55% Aboriginal students, 13% students with disabilities, 5% students with English as an additional language or dialect (EALD) funded background, 1% children/young people in care. Further information about the school is available on the school's website (including its context statement), as well as the My School website.

Performance Summary NAPLAN Proficiency

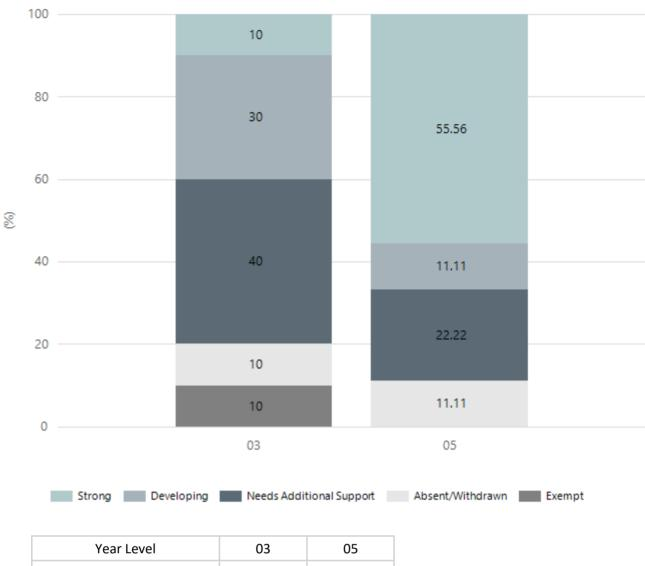
In 2023, the Australian Curriculum, Assessment and Reporting Authority (ACARA) - a Commonwealth Independent statutory authority - announced changes to NAPLAN performance reporting. This new way of reporting by ACARA that NAPLAN results from 2023 will not be comparable to previous years. The new approach replaces the previous numerical NAPLAN bands and the national minimum standard.

Numeracy



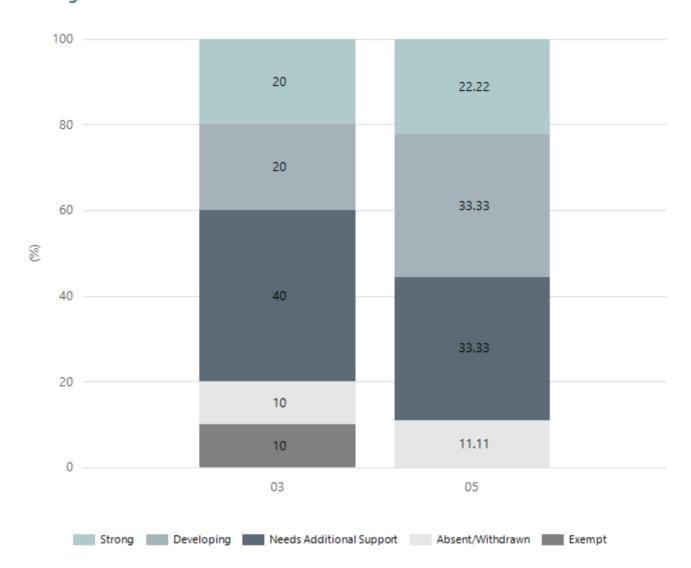
Year Level	03	05
Strong		2
Developing	5	2
Needs Additional Support	2	5
Absent/Withdrawn	2	
Exempt	1	
Total	10	9

Reading



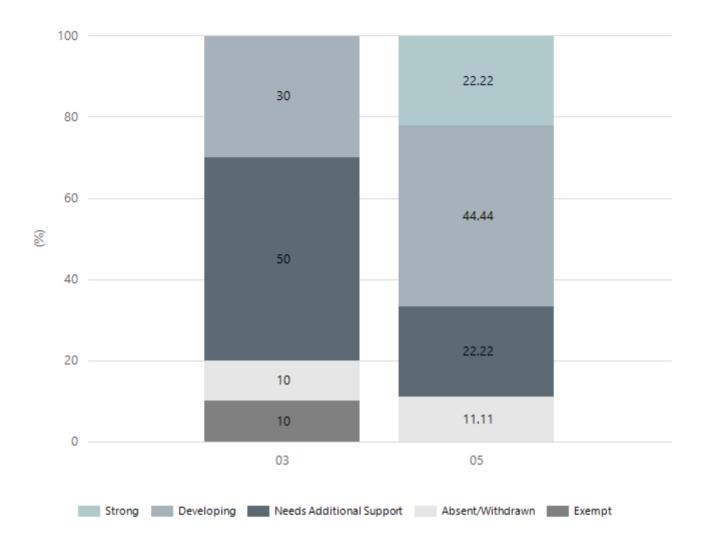
Year Level	03	05
Strong	1	5
Developing	3	1
Needs Additional Support	4	2
Absent/Withdrawn	1	1
Exempt	1	
Total	10	9

Writing



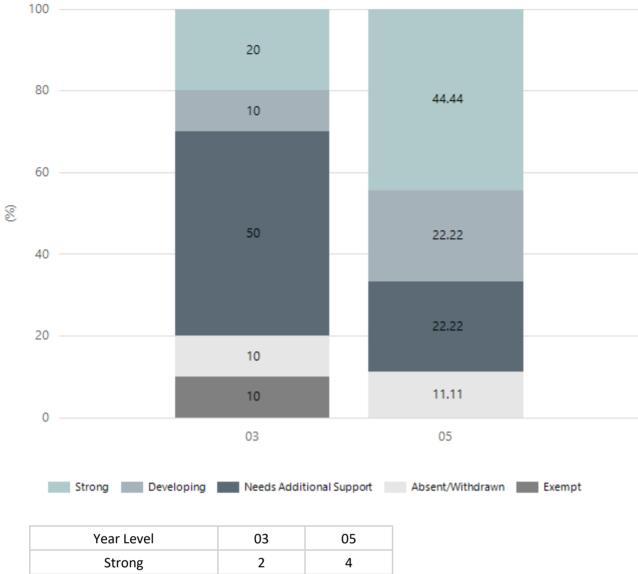
Year Level	03	05
Strong	2	2
Developing	2	3
Needs Additional Support	4	3
Absent/Withdrawn	1	1
Exempt	1	
Total	10	9

Grammar



Year Level	03	05
Strong		2
Developing	3	4
Needs Additional Support	5	2
Absent/Withdrawn	1	1
Exempt	1	
Total	10	9

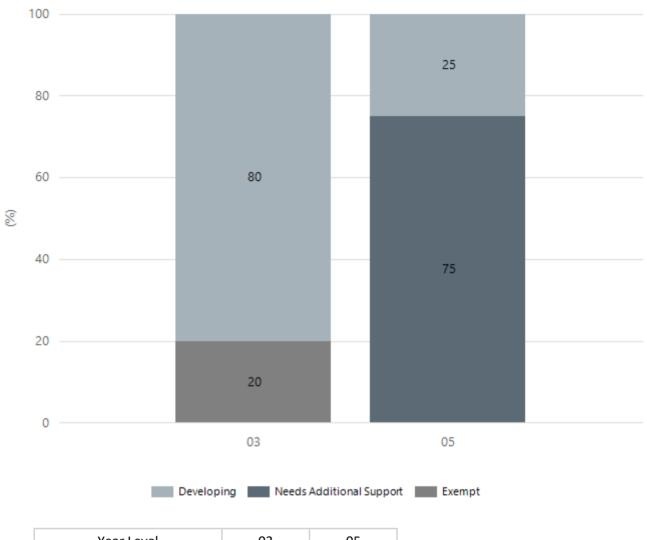
Spelling



Year Level	03	05
Strong	2	4
Developing	1	2
Needs Additional Support	5	2
Absent/Withdrawn	1	1
Exempt	1	
Total	10	9

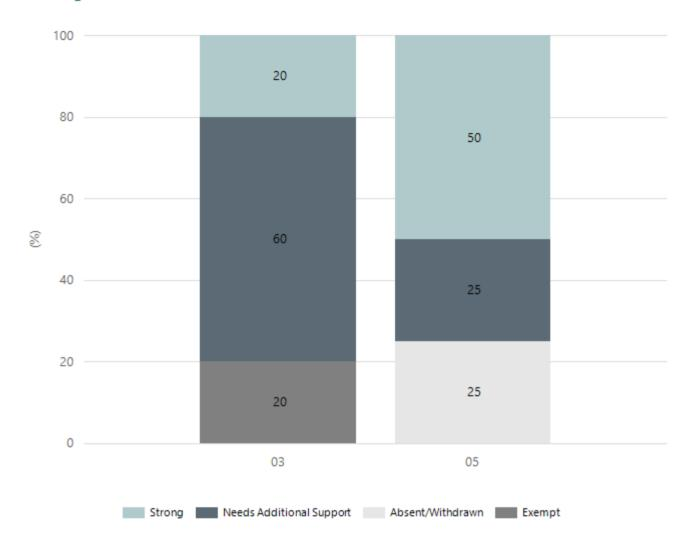
NAPLAN Proficiency - Aboriginal Learners

Numeracy



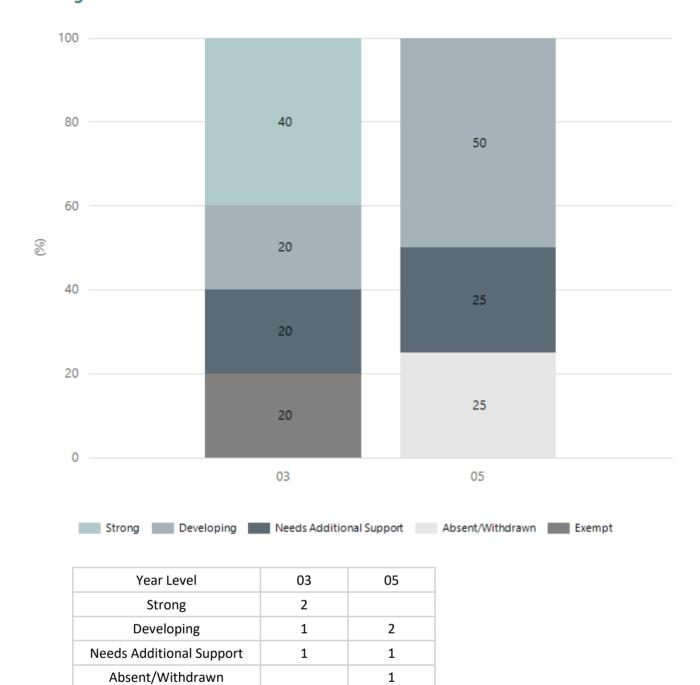
Year Level	03	05
Developing	4	1
Needs Additional Support		3
Exempt	1	
Total	5	4

Reading



Year Level	03	05
Strong	1	2
Needs Additional Support	3	1
Absent/Withdrawn		1
Exempt	1	
Total	5	4

Writing



Data Source: Department for Education Assessment Data Holdings, 2023. When there are less than six students in a cohort, no data is supplied. Only data for Aboriginal learners is displayed.

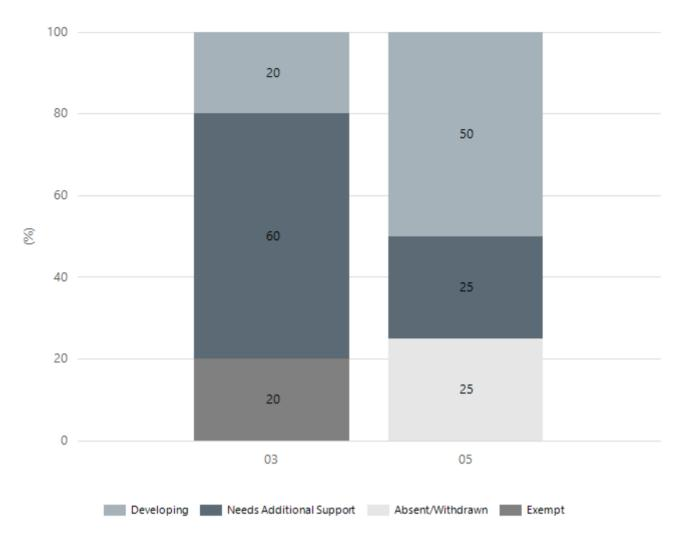
1 5

4

Exempt

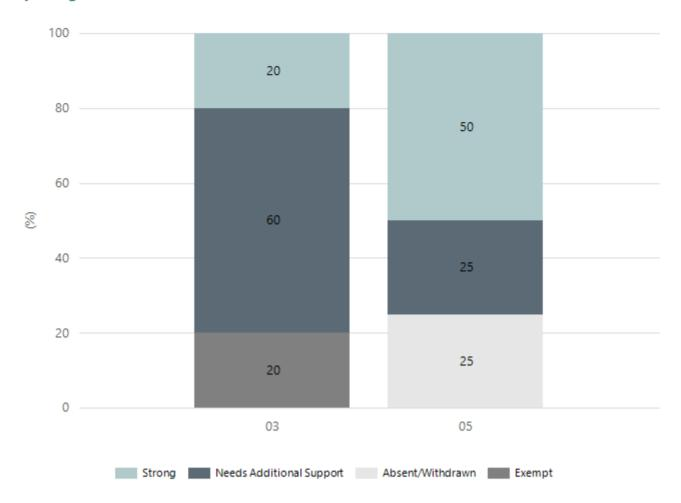
Total

Grammar



Year Level	03	05
Developing	1	2
Needs Additional Support	3	1
Absent/Withdrawn		1
Exempt	1	
Total	5	4

Spelling



Year Level	03	05
Strong	1	2
Needs Additional Support	3	1
Absent/Withdrawn		1
Exempt	1	
Total	5	4

School Attendance

Year Level	2021	2022	2023
Reception	70.6%	68.6%	77.5%
Year 01	87.5%	59.6%	70.1%
Year 02	58.4%	73.1%	74.7%
Year 03	73.6%	65.6%	76.8%
Year 04	76.4%	74.9%	75.3%
Year 05	58.0%	79.4%	89.8%
Year 06	59.0%	64.0%	79.2%
Year 07	69.3%		
Total	69.1%	69.3%	77.6%

Data Source: Department for Education Attendance Data, Semester 1 Report 2023. A blank cell indicates there we no students enrolled. 'Primary Other' includes students enrolled in specialised education options. 'Secondary Other' includes students who have already spent a year at Year 12 and elected to undertake further study at Year 12.

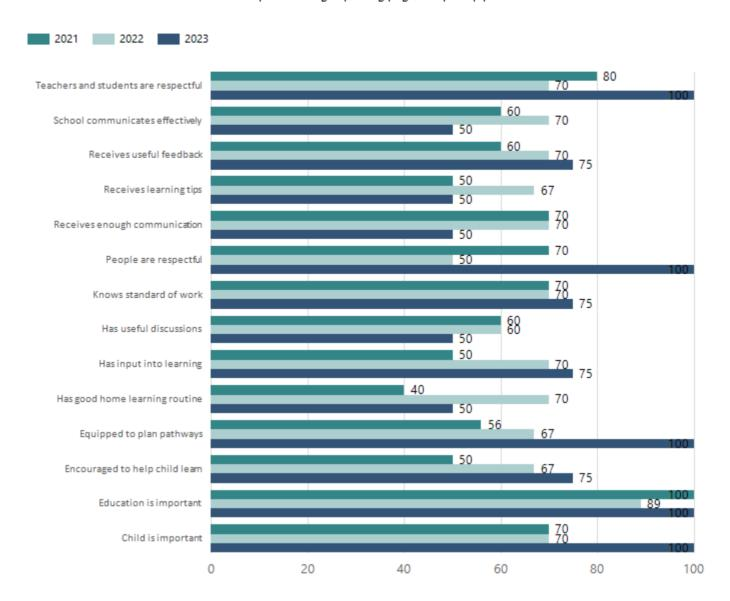
Attendance Comment

In South Australia, all children and young people must be in school from 6 years to 16 years old. They must attend a government or non-government school full time. From age 16 to 17 however, young people must attend school or an approved learning program (such as an apprenticeship, traineeship, accredited course or university). Schools and parents must encourage and support students to come to school every day. Parents and caregivers must make sure their child is enrolled in a school, and attends school all day and everyday it is open, unless a child is sick or has an approved exemption. Teachers and leaders actively follow up when a student misses school, including recording all absences and non-attendance. All schools in South Australia have local attendance procedures governed under the Education and Children's Services Regulations 2020.

Whyalla Stuart Primary School has a bus which does picks students up from their home before school and drops them at home after school. The school initially started with one bus run and this has now grown to four each day, with 41 students catching the bus. This has resulted in a significant improvement in student attendance.

Parent Opinion Survey Results

Proportion of agree/strongly agree response(%)



 ${\tt Data\ Source:\ 2023\ Department\ for\ Education\ Parent\ Opinions\ Survey,\ Term\ 3\ 2023.}$

Intended Destination

Leave Reason	Number	%
TG - TRANSFERRED TO SA GOVERNMENT SCHOOL	6	86.0%
WA - LEFT SA FOR WA	1	14.0%

Data Source: Department for Education Destination Data Report, 2023. Data extract term 3 2023. Data shows recorded destinations for students that left the school in the previous year. Data is uploaded by schools in term 3 and may not reflect final or total figures at time of report creation.

Highest Qualifications held by the teaching workforce and workforce composition

All teachers at this school are qualified and registered with the SA Teachers Registration Board.

Qualification Level	Number of Qualifications
Bachelor's degrees or Diplomas	4
Postgraduate Qualifications	3

Data Source: Data extracted from Mandatory Workforce Information Collections as on the last pay date of June 2023. As self-reported by staff in the system.

Please note: Data includes staff who are Actively employed and on extended paid leave. Please note only the highest qualification of the Teaching staff is reported. Excludes any number of other certifications earned.

Workforce composition including indigenous staff

	Teaching Staff		Non-Teaching Staff	
	Indigenous	Non-Indigenous	Indigenous	Non-Indigenous
Full-Time Equivalents	1.0	6.0	2.2	5.4
Persons	1.0	6.0	3.0	8.0

Data Source: Data extracted from Mandatory Workforce Information Collection as on the last pay date of June 2023.

Please note: Data includes staff who are actively employed and on extended paid leave.

Financial Statement

Funding Source	Amount
Grants: State	\$1881241.29
Grants: Commonwealth	\$30000
Parent Contributions	\$22090.57
Fund Raising	
Other	\$5188.12

Data Source: School supplied data.

Governing Council Report

Despite exhaustive attempts, Whyalla Stuart Primary School was unable to form a Governing Council in 2023. All financial matters were approved through the Education Director.

[&]quot;Indigenous category" is self-reported by staff in the system.